

Blood Collection Tube





I Source Global Co Ltd, founded as a company engaged in the trade in 2015, focused its activities on the medical materials in order to fill the gaps in the production of medical materials in Taiwan by benefiting from the experience it has acquired.

Our company, which decided to start the production of vacuum blood collection tubes in 2018, contacted the world's leading manufacturers and received consultancy services from professionals who are experts in their fields. Considering the latest production Technologies, continuity of production, international quality standards, CE directives and market expectations, a special production model has been created to meet all of these expectations.





Our service

Our company, which decided to start the production of vacuum blood collection tubes in 2018, contacted the world's leading manufacturers and received consultancy services from professionals who are experts in their fields. Considering the latest production Technologies, continuity of production, international quality standards, CE directives and market expectations, a special production model has been created to meet all of these expectations.









SodiumCitrate 1:9. 3.2% or 3.8%



- For coagulation analyses different plasma specifications can be obtained from the citrated blood Platelet rich plasma:150-200 g for 5 minutes at 18-25° C
 Platelet poor plasma:2000-2500 g for 10-15 minutes at 18-25° C
 Platelet free plasma:>3000 g for 15-30 minutes at 18-25° C
- BioRise recommends that glass tubes are not centrifuged at more than 2200g in a swing-out rotor (for fixed angle rotor not more than 1300g).
- Tube material: PET PP Glass
- Packaging quantity: 100 pcs/inner, 1200 pcs/outer carton
- Customized label drawing and material.
- Sterilization

Cat. No.	Vacuum Drawing Size of Tube	Additive	Material of Tube	Colour
TP 1871	1.8mL Ø13 x 75 m m	Sodium Citrate 1:9, 3.2%, or 3.8%	PET Glass PP	Blue
TP 2771	2.7mL Ø13 x 75 m m	Sodium Citrate 1:9, 3.2%, or 3.8%	PET Glass PP	Blue
TP 3671	3.6mL Ø13 x 75 m m	Sodium Citrate 1:9, 3.2%, or 3.8%	PET Glass PP	Blue
TP 9071	4.5mL Ø13 x 75 m m	Sodium Citrate 1:9, 3.2%, or 3.8%	PET Glass	Blue

* Closure



O. Conventional
Outer Cap on Stopper



2. Conventional Stopper



1. New Type Upper Stopper on Cap



3. Customized Stopper







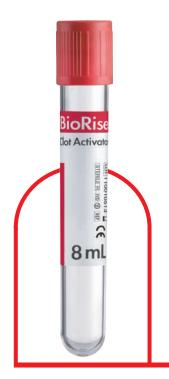














Clot Activator

Clotting times

The recommended minimum time for the coagulation of serum tubes from patients who have not been treated with anticoagulants is 60 minutes.

Centrifuging conditions:

 \leq 1300 g for 10~15 minutes at 18-25 $^{\circ}$ C room Temperature

Mixing indications: immediately after blood collection, gently invert the sample 6~8 tims

● Tube material: PET PP Glass

Packaging quantity: 100 pcs/inner, 1200 pcs/outer carton

Customized label drawing and material.

Sterilization

Cat. No.	Vacuum Drawing Size of Tube	Additive	Material of Tube	Colour
TP 2021	2mL Ø13 x 75 m m	Dry Clot Activator	PET Glass PP	Red
TP 3021	3mL ∅13 x 75 m m	Dry Clot Activator	PET Glass PP	Red
TP 4021	4mL Ø13 x 75 m m	Dry Clot Activator	PET Glass PP	Red
TP 5021	5mL Ø13 x100 m m	Dry Clot Activator	PET Glass	Red
TP 6021	6mL Ø13 x100 m m	Dry Clot Activator	PET Glass	Red
TP 8021	8mL Ø16 x100 m m	Dry Clot Activator	PET Glass	Red
TP 1021	10mL Ø16 x100 m m	Dry Clot Activator	PET Glass	Red

* Closure



O. Conventional
Outer Cap on Stopper



2. Conventional Stopper



New Type
 Upper Stopper on Cap



3. Customized Stopper

















Jot Activate and Gel 5 ml

Clot Activator & Gel

Clotting times

The minimum recommended coagulation time for BioRise Gel&Cltot Tubes for patients who have not received anti-coagulation treatment is 30 minutes.

- Centrifuging conditions:
- ≤ 1500 g for 10~15 minutes at 18-25° C room Temperature Mixing indications: immediately after blood collection, gently invert the sample 6~8 tims
- Stable gel between serum and clotted blood, therefore better analyte stability.
- Customized label design, material and blood draw
- Sterilization
- Tube material available: PET PP Glass
- Packaging quantity: 100 pcs/inner, 1200 pcs/outer carton

Cat. No.	Vacuum Drawing Size of Tube	Additive	Material of Tube	Colour
TP3532	3.5mL Ø13 x 75 m m	Clot Activator + Gel	PET Glass PP	Yellow
TP5032	5mL Ø13 x100 m m	Clot Activator + Gel	PET Glass	Yellow
TP6032	6mL Ø13 x100mm	Clot Activator + Gel	PET Glass	Yellow
TP8032	8mL Ø16 x100m m	Clot Activator + Gel	PET Glass	Yellow
TP1032	10mL Ø16 x100mm	Clot Activator + Gel	PET Glass	Yellow

* Closure



0. Conventional Outer Cap on Stopper



2. Conventional Stopper



1. New Type Upper Stopper on Cap



3. Customized Stopper



















Lithium Heparin/ Sodium Heparin

Centrifuging conditions:

 \leq 1300 g for 10~15 minutes at 18-25 $^{\circ}$ C room Temperature

Mixing indications:

immediately after blood collection, gently invert the sample 8~10 tims

Packaging quantity: 100 pcs/inner, 1200 pcs/outer carton

Customized label design, material and blood draw

Sterilization

Tube material available: PET PP Glass

Cat. No.	Vacuum Drawing Size of Tube	Additive	Material of Tube	Colour
TP2041	2mL Ø13 x 75 m m	Lithium Heparin or Sodium Heparin	PET Glass PP	Green
TP3041	3mL ∅13 x 75 m m	Lithium Heparin or Sodium Heparin	PET Glass PP	Green
TP4041	4mL ∅13 x 75 m m	Lithium Heparin or Sodium Heparin	PET Glass PP	Green
TP5041	5mL Ø13 x100 m m	Lithium Heparin or Sodium Heparin	PET Glass	Green
TP6041	6mL Ø13 x100 m m	Lithium Heparin or Sodium Heparin	PET Glass	Green
TP8041	8mL Ø16 x100 m m	Lithium Heparin or Sodium Heparin	PET Glass	Green
TP1041	10mL Ø16 x100 m m	Lithium Heparin or Sodium Heparin	PET Glass	Green

* Closure



O. Conventional
Outer Cap on Stopper



2. Conventional Stopper



1. New Type
Upper Stopper on Cap



3. Customized Stopper



















Lithium Heparin & Gel



Shelf life of Vacuum PET tube: 18 months Shelf life of Vacuum Glass tube: 24 months Shelf life of Non-Vacuum PP tube: 12 months

Packaging quantity: 100 pcs/inner, 1200 pcs/outer carton

Stable barrier between serum and clotted blood, therefore better analyte stability.

act mainly by blocking thrombin reaction thus prevents the conversion of fibrinogen into fibrin

Customized label design, material and blood draw

Sterilization

Clotting times

The minimum recommended coagulation time for Tubes for patients who have not received anti-coagulation treatment is 30 minutes.

Centrifuging conditions:

≤ 1500 g for 10~15 minutes at 18-25° C room Temperature

Mixing indications: immediately after blood collection, gently invert the sample 8~10 times

Cat. No.	Vacuum Drawing Size of Tube	Additive	Material of Tube	Colour
TP3563	3.5mL Ø13 x 75 m m	Lithium Heparin + Gel	PET Glass PP	Green
TP5063	5mL Ø13 x100 m m	Lithium Heparin + Gel	PET Glass	Green
TP6063	6mL Ø13 x100mm	Lithium Heparin + Gel	PET Glass	Green
TP8063	8mL Ø16 x100mm	Lithium Heparin + Gel	PET Glass	Green
TP1063	10mL Ø16 ×100m m	Lithium Heparin + Gel	PET Glass	Green

* Closure



O. Conventional
Outer Cap on Stopper



1. New Type Upper Stopper on Cap



2. Conventional Stopper



3. Customized Stopper





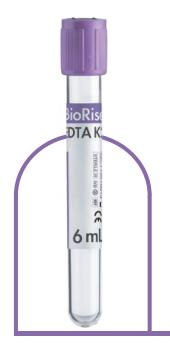














K2 or K3 EDTA

Shelf life of Vacuum PET tube: 18 months Shelf life of Vacuum Glass tube: 24 months Shelf life of Non-Vacuum PP tube: 12 months

Packaging quantity: 100 pcs/inner, 1200 pcs/outer carton

Micro spray evenly

Customized label design, material and blood draw

Sterilization

Mixing indications: immediately after blood collection, gently invert the sample 6~8 tims

Cat. No.	Vacuum Drawing Size of Tube	Additive	Material of Tube	Colour
TP2081	2mL Ø13 x 75 m m	K2 or K3 EDTA	PET Glass PP	Purple
TP3081	3mL Ø13 x 75 m m	K2 or K3 EDTA	PET Glass PP	Purple
TP4081	4mL Ø13 x 75 m m	K2 or K3 EDTA	PET Glass PP	Purple
TP5081	5mL Ø13 x100 m m	K2 or K3 EDTA	PET Glass	Purple
TP6081	6mL Ø13 x100 m m	K2 or K3 EDTA	PET Glass	Purple
TP8081	8mL Ø16 x100 m m	K2 or K3 EDTA	PET Glass	Purple
TP1081	10mL Ø16 x100 m m	K2 or K3 EDTA	PET Glass	Purple

* Closure



O. Conventional
Outer Cap on Stopper



2. Conventional Stopper



1. New Type Upper Stopper on Cap



3. Customized Stopper



















ESR Sodium Citrate 1:4. 3.8%



Shelf life of Vacuum PET tube: 18 months Shelf life of Vacuum Glass tube: 24 months Shelf life of Non-Vacuum PP tube: 12 months

Packaging quantity: 100 pcs/inner, 1200 pcs/outer carton Customized label design, material and blood draw

Sterilization

Mixing indications: Immediately after blood collection, gently invert the sample 6~8 times Before testing mix again manually or mechanically for 2 minutes

Cat. No.	Vacuum Drawing Size of Tube	Additive	Material of Tube	Colour
TP16C1	1.6mL Ø13 x 75 m m	ESR Sodium Citrate 1:4, 3.8%	PET Glass PP	Black
TP24C1	2.4mL Ø13 x 75 m m	ESR Sodium Citrate 1:4, 3.8%	PET Glass PP	Black
TP32C1	3.6mL Ø13 x 75 m m	ESR Sodium Citrate 1:4, 3.8%	PET Glass PP	Black
TP16G1	1.6mL Ø16 x120m m	ESR Sodium Citrate 1:4, 3.8%	Glass	Black
TP20G1	2.4mL Ø16 ×120m m	ESR Sodium Citrate 1:4, 3.8%	Glass	Black

* Closure



O. Conventional
Outer Cap on Stopper



1. New Type Upper Stopper on Cap



2. Conventional Stopper



3. Customized Stopper





















Fluoride & EDTA

Shelf life of Vacuum PET tube: 18 months Shelf life of Vacuum Glass tube: 24 months Shelf life of Non-Vacuum PP tube: 12 months

Packaging quantity: 100 pcs/inner, 1200 pcs/outer carton

Micro spray evenly

Customized label design, material and blood draw

Sterilization

Cat. No.	Vacuum Drawing Size of Tube	Additive	Material of Tube	Colour
TP2092	2mL Ø13 x 75 m m	Fluoride + EDTA	PET Glass PP	Gray
TP3092	3mL Ø13 x 75 m m	Fluoride + EDTA	PET Glass PP	Gray
TP4092	4mL Ø13 x 75 m m	Fluoride + EDTA	PET Glass PP	Gray
TP5092	5mL Ø13 x100 m m	Fluoride + EDTA	PET Glass	Gray
TP6092	6mL Ø13 x100 m m	Fluoride + EDTA	PET Glass	Gray

* Closure



O. Conventional
Outer Cap on Stopper



1. New Type Upper Stopper on Cap



2. Conventional Stopper



3. Customized Stopper











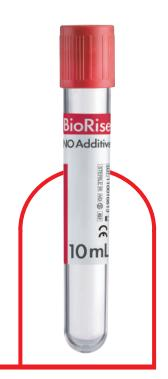








No Additive



Shelf life of Vacuum PET tube: 18 months Shelf life of Vacuum Glass tube: 24 months Shelf life of Non-Vacuum PP tube: 12 months

Packaging quantity: 100 pcs/inner, 1200 pcs/outer carton

Customized label design, material and blood draw

Sterilization
Clotting times

The recommended minimum time for the coagulation of serum tubes from patients who have not been treated with anticoagulants is 60 minutes. Centrifuging conditions:

 \leq 1300 g for 10~15 minutes at 18-25 $^{\circ}$ C room Temperature

Mixing indications: immediately after blood collection, gently invert the sample 6~8 tims

Cat. No.	Vacuum Drawing Size of Tube	Additive	Material of Tube	Colour
TP2000	2mL Ø13 x 75 m m	No Additive	PET Glass PP	Red
TP3000	3mL Ø13 x 75 m m	No Additive	PET Glass PP	Red
TP4000	4mL Ø13 x 75 m m	No Additive	PET Glass PP	Red
TP5000	5mL Ø13 x100mm	No Additive	PET Glass	Red
TP6000	6mL Ø13 x100m m	No Additive	PET Glass	Red
TP8000	8mL Ø16 ×100m m	No Additive	PET Glass	Red
TP1000	10mL Ø16 x100mm	No Additive	PET Glass	Red

* Closure



0. ConventionalOuter Cap on Stopper



1. New Type Upper Stopper on Cap



2. Conventional Stopper



3. Customized Stopper













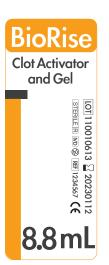







Symbol	Description	
2	Symbol for "Do Not Reuse"	
	Symbol for "Use By	
LOT	Symbol for "Batch Code	
REF	Symbol for "Catalogue Number"	
	Symbol for "Date of Manufacture"	
	Symbol for "Manufacturer"	
STERILE R	Symbol for "Sterilized Using Irradiation"	
C€	CE Mark	
IVD	Symbol for "In Vitro Diagnostic Medical Device"	
1	Symbol for "Temperature Limitation"	









Labels can be made under the order in any language and with the stated barcodes

* in this catalog is an example of the label, the manufacturer can change the appearance of the labelsPacking

The tubes are packed in a foamed styrene rack and protective film

The tubes $13mm \times 75mm$ and $13mm \times 100mm$ are packed into the rack of 100 pieces.

The tubes $16mm \times 100mm$ are packed into the rack of 50 pieces. The tubes can be packed in special foil packing.

